WALL

COLOR APPEAL™

GLASS WALL & MOSAIC GLASS SOLIDS & BLENDS / GLASS & NATURAL STONE BLENDS



COLOR APPEAL™ Color Appeal™ revisits glass with updated colors, fresh sizes, and on-trend stone and glass blends. Color Appeal offers a sophisticated range of both cool and warm neutrals as well as a new vivid color group designed to add 'pop' to the color blends with the neutral glass shades that perfectly complement each of the stone selections. Photo features Willow Brook Blend 1×1 Mosaic and Plaza Taupe 4×12 Glass Field Tile on the wall.


COLOR APPEAL™

GLASS WALL & MOSAIC GLASS SOLIDS & BLENDS / GLASS & NATURAL STONE BLENDS

GLASS SOLIDS



GLASS 1 x 1 MOSAIC BLENDS



SEA PEARL BLEND C128
Pearl C101: 33%, Vintage Mint C107: 34%,
Fountain Blue C108: 33%



BLUE MOON BLEND C130
Pearl C101: 33%, Powder C109: 34%,
Dusk C110: 33%



WILLOW BROOK BLEND C129 Grasshopper C111: 25%, Celedon C112: 25%, Oxford Tan C103: 25%, Plaza Taupe C105: 25%




SAND STORM BLEND C133 Oxford Tan C103: 33%, Plaza Taupe C105: 33%, Cloud Cream C104: 34%



PECAN GROVE BLEND C132 Sable C113: 25%, Oxford Tan C103: 25%, Plaza Taupe C105: 25%, Cloud Cream C104: 25%



EARTH FIRE BLEND C131 Copper Brown C114: 20%, Oxford Tan C103: 35%, Cloud Cream C104: 30%, Auburn C116: 15%



SILVER SPRING BLEND C134 Silver Cloud C102: 34%, Pearl C101: 33%, Charcoal Gray C121: 33%



MIDNIGHT SKY BLEND C135 Cloudburst C120: 30%, Charcoal Gray C121: 30%, Silver Cloud C102: 30%, Slate C122: 10%






Charcoal Gray C121: 30%, Silver Cloud C102: 30%, Slate C122: 10%

GLASS WALL & MOSAIC -GLASS SOLIDS & BLENDS / GLASS & NATURAL STONE BLENDS

RANDOM INTERLOCKING MOSAIC (OFFERED IN BLENDS ONLY)

Charcoal Gray C121: 33%



COLOR APPEAL™

GLASS WALL & MOSAIC - GLASS SOLIDS & BLENDS / GLASS & NATURAL STONE BLENDS

3 x RANDOM GLASS & NATURAL STONE MOSAIC



PACIFIC COAST BLEND C136 Pearl C101: 33%, Moonlight C106: 33%, Botticino Marble: 34%



PEBBLE BEACH BLEND C137 Emperador Dark: 33%, Emperador Light: 33%, Cloud Cream C104: 34%




SEA CLIFF BLEND C141 Cloudburst C120: 33%, Charcoal Gray C121: 33%, Silver Screen Marble: 34%



CANYON TRAIL BLEND C138 Cloud Cream C104: 25%, Oxford Tan C103: 25%, Copper Brown C114: 25%, Noce Travertine: 25%



MOUNTAIN MORNING BLEND C140 Silver Cloud C102: 33%, Mink C119: 33%, Chenille White: 34%



TORTOISE SHELL BLEND C139
Mink C119: 25%, Sable C113: 25%, Oxford Tan C103: 25%
Emperador Dark: 25%

5/8 x RANDOM GLASS & NATURAL STONE MOSAIC



PACIFIC COAST BLEND C136 Pearl C101: 33%, Moonlight C106: 33%, Botticino Marble: 34%



PEBBLE BEACH BLEND C137 Emperador Dark: 33%, Emperador Light: 33%, Cloud Cream C104: 34%



Cloudburst C120: 33%, Charcoal Gray C121: 33%, Silver Screen Marble: 34%



CANYON TRAIL BLEND C138 Cloud Cream C104: 25%, Oxford Tan C103: 25%, Copper Brown C114: 25%, Noce Travertine: 25%



MOUNTAIN MORNING BLEND C140 Silver Cloud C102: 33%, Mink C119: 33%, Chenille White: 34%



TORTOISE SHELL BLEND C139 Mink C119: 25%, Sable C113: 25%, Oxford Tan C103: 25% Emperador Dark: 25%

GLASS SOLIDS & BLENDS / GLASS & NATURAL STONE BLENDS

SIZES, SHADE VARIATION & PRICING

4 x 12 GLASS FIFLD (3-7/8" x 11-3/4") (9.80 cm x 29.80 cm)




1x1GLASS MOSAIC (Mesh-mounted) (11-3/4" x 11-3/4" Sheet) (29.80 cm x 29.80 cm Sheet)



5/8 x RANDOM GLASS & STONE *

(Mesh-mounted) (11-3/4" x 12-1/2" Sheet) (29.80 cm x 31.75 cm Sheet)





GLASS RANDOM INTERLOCKING (Mesh-mounted) (12" x 18" Sheet) (30.48 cm x 45.72 cm Sheet)





RANDOM (V4) Mosaics

TILE THICKNESS: 5/16" **RECOMMENDED GROUT JOINT: 1/8"** RELATIVE PRICING: Medium to High

* Glass & Stone mosaic blends are available in the sizes below. Please visit www.americanolean.com/colorappeal for more information.

CLEANING PROCEDURES

- Remove loose dust and dirt with a damp cloth or sponge
- Use a neutral, non-abrasive cleaner suitable for ceramic tile - Remove cleaning solution with a clean, damp sponge or mop

INSTALLATION METHODS BACKING MATERIALS

- Exterior grade plywood
- Cementitious backer board

- Latex modified thin-set

3 x 6 GLASS FIFLD

(7.30 cm x 14.80 cm)

(2-7/8" x 5-7/8")

3 x RANDOM

(Mesh-mounted)

GLASS & STONE *

(12-3/4" x 11-3/4" Sheet)

(32.39 cm x 29.80 cm Sheet)

GROUTING

- Unsanded grout
- Unsanded cement grout
- Epoxy grout

PERFORMANCE CHARACTERISTICS

	MOISTURE ABSORPTION	BREAKING STRENGTH	монѕ	CHEMICAL RESISTANCE	ABRASION RESISTANCE
Field	< 0.5%	> 100 lbs.	4.0	Resistant	4
Mosaic	< 0.5%	>100 lbs.	4.0	Resistant	4

APPLICATIONS

	SUITABLE
Walls/Backsplashes	
Countertops	0
Pool Linings	©*

APPLICATION NOTES:

* Glass & Stone blends are not recommended for pool use. C117 Cherry and C125 Hawaiian Ocean are not recommended for exterior use.

Suitable for exterior applications in freezing and non-freezing climates when proper installation methods are followed.

NOTES

Since there is shade variation in all glass and stone ceramic products, the tile and trim supplied for your particular installation may not match these samples. Final selection should be made from actual tiles and trim and not from tile and trim samples or color reproductions.

Manufactured in accordance with ANSI A137.2 standards for glass tile.

Testing data for glass tile only.

Glass & Stone blends are sealed at the factory and should be resealed regularly as part of normal maintenance.

For additional information, refer to "Factors to Consider" at http://americanolean.com/factors-to-consider.cfm.





