





"Stone" is a gathering of porcelain tile collections that are inspired by different natural stones. Amazing surfaces for floors and walls that recall the shades of the natural material enhancing architecture and design with character and intense elegance. The excellent technical characteristics of Landmark porcelain tile guarantees optimal performance in every intended use both residential and commercial.

A new landmark in the ceramic industry


Landmark Ceramics is an American company, based in Tennessee that has set out to research, manufacture and sell top quality porcelain ceramics in North America, taking advantage of the proven experience of the Gruppo Concorde, an international leader in the sector. Technological innovation, market presence, attention to detail, the welfare of people and the environment, efficient service and a thorough product range make Landmark a new benchmark in the North American market for those who are looking for a reliable partner for any building and architecture project using US Made top quality porcelain tiles.

Infinity PURE SHAPE

The collection features balanced graphics without excessive contrasts, highlighting a strong architectural style. Infinity is inspired by a mix of the finest and most contemporary natural limestones, arrayed in six subtle contemporary color ranging from warm shades of beige to cooler shades of gray. It's a unique collection, ideal for designing in a free and versatile manner, also thanks to the impeccable technical performance of the best porcelain tiles.

LEARN MORE ABOUT







Landmark Ceramics expands its Infinity collection introducing the 24"x48" size, ideal for designing and decorating large residential and commercial spaces, the 24"x48" can be used alone or with other sizes for contemporary design proposal without compromising the superior quality of porcelain tiles.

_a larger size for infinite possibilities

PROJECT

FLOOR DESIGN
Infinity Desert - 12"x24" - 24"x48"
WALL DESIGN
Infinity Sky Wave - 12"x24"



PROJECT FLOOR DESIGN

FLOOR DESIGN Infinity Desert - 12"x24" - 24"x48"

_essential character

Infinity interprets contemporary trends, expression of a simple taste that is told through the soft and natural colors of the stone. A collection of surfaces that look rich and natural, and at the same time elegant and refined, ideal for large and spacious environments where the strength of the material is expressed in projects with minimalist lines.

PROJECT

FLOOR DESIGN Infinity Desert - 24"x24" Infinity Desert - 12"x24" WALL DESIGN Infinity Desert - 12"x24" Infinity Desert Wall B - 12"x24" Spirit Classic Wenge - 8"x40"

THE MARK business service

THE MARK business service



The surprisingly realistic graphics of the finest limestones are enhanced in the refined wall decoration, adding character to modern and functional spaces.

PROJECT

FLOOR DESIGN Infinity Desert - 12"x24" WALL DESIGN Infinity Desert Wall B - 12"x24"





Infinity provides architects and professionals with a **precious tool** to cover every space without interruption. In fact, the **grip finish** guarantees the possibility of **extending the indoor look to outside spaces**.

_look without limits

PROJECT

INDOOR FLOOR DESIGN
Infinity Space - 12"x24"
OUTDOOR FLOOR DESIGN
Infinity Space Grip - 12"x24"
WALL DESIGN
Infinity Desert Wave - 12"x24"
Spirit Walnut - 8"x40"



PROJECT
INDOOR FLOOR DESIGN Infinity Space - 12"x24" WALL DESIGN Infinity Desert Wave - 12"x24"

The collection is distinguished by the large decorative range, the three-dimensional texture of Wave complimenting traditional mosaics with its surfaces featuring a refined and pleasant 3D tactile effect.


_infinite performance and soul

Thanks to the superior characteristics of the best porcelain tiles, Infinity is suitable for commercial and residential application, both on floors and walls, in refined indoor spaces, as well as in modern outdoor living areas.


PROJECT

FLOOR DESIGN Infinity Earth - 24"x24" Infinity Earth - 12"x24" WALL DESIGN Infinity Earth - 12"x24" COUNTER Charme Calacatta Gold - 18"x36"










PROJECT FLOOR DESIGN Infinity Earth - 24"x24" Infinity Earth - 12"x24" WALL DESIGN Infinity Earth - 12"x24" COUNTER

Charme Calacatta Gold - 18"x36" Infinity Absolute - 24"x24"



The wide range of colors and sizes that can be **mixed and matched**, together with the rich array of decorations, make it possible to create environments that are always different, but all with an authentic and unique character. The **delicate three-dimensionality** of the surface also enhances the natural feeling of the final result, giving it a **strong but refined personality**, always meeting the most demanding expectations.


_freedom for every project design

PROJECT

FLOOR DESIGN
Infinity Desert - 12"x24"
Infinity Sky - 12"x24"
WALL DESIGN
Infinity Sky Wall B - 12"x24"
Spirit Walnut - 8"x40"
COUNTER
Infinity Sky - 12"x24"


PROJECT

FLOOR DESIGN
Infinity Desert - 12"x24"
Infinity Sky - 12"x24"
Frontier20 Sky (20mm) 24"x24"
WALL DESIGN
Infinity Sky Wall B - 12"x24"
COUNTER
Infinity Sky - 12"x24"



)

Infinity combines the practicality, durability, and ease of maintenance of the best porcelain tiles with the aesthetic refinement of the most prestigious contemporary limestones, dressing spaces with a clean look that is never out of fashion.



_wellness and safety in all conditions

Thanks to the 20mm thick version, the Infinity collection represents the ideal solution for the design of particular environments like swimming pools and wellness areas where high technical performance and safe non-slip surfaces are required as well as a wide and complete range of trim pieces.

PROJECT

INDOOR FLOOR DESIGN
Frontier20 Absolute (20mm) - 24"x24"
Frontier20 Absolute Coping & Stair Tread (20mm) - 13"x24"
Frontier20 Absolute Pool Grid (20mm) - 6"x24"
OUTDOOR FLOOR DESIGN
Frontier20 Absolute (20mm) - 24"x24"

WALL DESIGN
Infinity Cosmos - 12"x24"
Infinity Cosmos Wall B - 12"x24"

Infinity Cosmos Wall B - 12"x24"
Infinity Cosmos Mosaic A - 12"x12"
Spirit Elegant Oak - 8"x40"







Safe surfaces with superior technical performances that don't sacrifice a refined style.

PROJECT

INDOOR FLOOR DESIGN Frontier20 Absolute (20mm) - 24"x24" OUTDOOR FLOOR DESIGN Frontier20 Absolute (20mm) - 24"x24" WALL DESIGN

Infinity Cosmos - 12"x24"
Infinity Cosmos Wall B - 12"x24"
Infinity Cosmos Mosaic A - 12"x12"
Spirit Elegant Oak - 8"x40"



The 20mm version of the Infinity collection is available in different colors, allowing the designer maximum freedom of expression in terms of patterns.

The 20mm Infinity colors, designed to be used both alone and in combination with each other, guarantee multiple solutions to safely and freely decorate any interior or exterior space where the superior technical performances of 20mm thick porcelain pavers are required, including high-traffic commercial spaces like shopping centers, car dealerships, public squares and urban pedestrian areas.

_creativity and technical performance

PROJECT

FLOOR DESIGN

Infinity Absolute (20mm) - 24"x24" Infinity Sky (20mm) - 24"x24" Infinity Cosmos (20mm) - 24"x24" BENCHES

Charme Veined Statuario - 18"x36"

PROJECT FLOOR DESIGN Infinity Absolute (20mm) - 24"x24"
Infinity Sky (20mm) - 24"x24"
Infinity Cosmos (20mm) - 24"x24"
BENCHES
Charme Veined Statuario - 18"x36"





The 20mm format combines undisputed aesthetic quality with the highest technical performances, to dress indoor and outdoor spaces in stylistic continuity.



_a versatile material

Infinity is powerful and useful design tool thanks to its multifaceted character and its capacity, depending on the needs, to be used either alone, in elegant and prestigious total-look spaces, or in combination with other types of surfaces for ambients with a more refined and personal mood.

PROJECT

INDOOR FLOOR DESIGN
Infinity Cosmos - 24"x24"
Voyage Oak - 8"x40"
WALL DESIGN
Infinity Absolute Wave - 12"x24"
Infinity Absolute - 12"x24"
Voyage Oak - 8"x40"
KITCHEN COUNTER
Voyage Oak - 8"x40"





PROJECT

INDOOR FLOOR DESIGN
Infinity Cosmos - 24"x24"
Voyage Oak - 8"x40"
WALL DESIGN
Infinity Absolute Wave - 12"x24"
Infinity Absolute - 12"x24"
Voyage Oak - 8"x40"
KITCHEN COUNTER

Voyage Oak - 8"x40"

infinity

COLORED BODY PORCELAIN TILE - Rectified Monocaliber





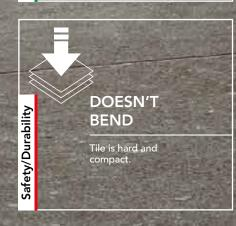















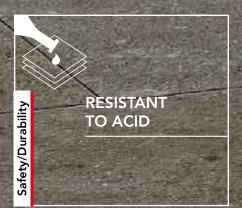


Safety/Durability















136 (137) 137 (147) 147 (147) 147 (147) 147 (147) 147 (147) 147 (147) 147 (147) 147 (147) 147 (147) 147 (147)

\$10%

24"x48"

₹ 0.35" / 9 mm

12"x24"

Color shading

MATT

₹ 0.35"

12"x24"

WAVE

★ 0.35"

COLORED BODY PORCELAIN TILE - Rectified Monocaliber

MATT & GRIP FINISH

MATT & GRIP FINISH

24"x24"

FRONTIER20

₹ 0.8" / 20 mm

2"x2"


12"x12"

39

₹ 0.35"



Color shading





The color of tiles printed in this catalog may differ from actual tiles. Tile color repro- This porcelain tile product is manufactured with a V2 shade variation. Remember that local representative, who will provide you with a sample piece of the requested tile.

24"x24"

MATT

₹ 0.35"

12"x24" ₹ 0.35"

24"x24"

2"x2"

12"x12"

₹ 0.35"

FRONTIER20

₹ 0.8" / 20 mm

ductions in this catalog are representative only. Slight tone and shade variations are the amount of color as well as the texture of each piece may vary from tile to tile. inherent in porcelain tiles. Before selecting a color, we recommend that you contact your Inspect the product immediately upon delivery and select tiles from many boxes during installation to minimize and blend any possible color difference.

Color Shading







COLORED BODY PORCELAIN TILE - Rectified Monocaliber

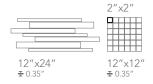
MATT & GRIP FINISH

MATT FINISH



Available sizes


24"x24" 12"x24" 12"x24" MATT MATT GRIP ₹ 0.35" ₹ 0.35"



Color shading V

Available sizes





Color shading

The color of tiles printed in this catalog may differ from actual tiles. Tile color reproductions in this catalog are representative only. Slight tone and shade variations are inherent in porcelain tiles. Before selecting a color, we recommend that you contact your local representative, who will provide you with a sample piece of the requested tile.

This porcelain tile product is manufactured with a V2 shade variation. Remember that the amount of color as well as the texture of each piece may vary from tile to tile. Inspect the product immediately upon delivery and select tiles from many boxes during installation to minimize and blend any possible color difference.

Color Shading











Desert Mosaic A 2"x2" 12"x12"



Space Mosaic A 2"x2" 12"x12"



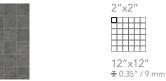
Earth Mosaic A 2"x2" 12"x12"



Sky Mosaic A 2"x2" 12"x12"



Absolute C Mosaic A 2"x2" N 12"x12" 12



Cosmos Mosaic A 2"x2" 12"x12"

DECOR RANGE

MATT FINISH





Desert Wave

12"x24"

Absolute Wall B 12"x24"

12"x24"

Cosmos Wall B 12"x24"



Sky Wave Absolute Wave

Absolute Wave 12"x24"

12 *(

₹ 0.35″/ 9 mm

FRONTIER20

COLORED BODY PORCELAIN PAVERS - Rectified Monocaliber

MATT FINISH

MATT FINISH





Color shading

V2







The color of tiles printed in this catalog may differ from actual tiles. Tile color reproductions in this catalog are representative only. Slight tone and shade variations are inherent in porcelain tiles. Before selecting a color, we recommend that you contact your local representative, who will provide you with a sample piece of the requested tile.

This porcelain tile product is manufactured with a V2 shade variation. Remember that the amount of color as well as the texture of each piece may vary from tile to tile. Inspect the product immediately upon delivery and select tiles from many boxes during installation to minimize and blend any possible color difference.

Color Shading









	COVE BASE	BULLNOSE	
	6"x12"	3"x24"	
DESERT	•	•	
SPACE	•	•	
EARTH	•	•	
SKY	•	•	
ABSOLUTE	•	•	
COSMOS	•	•	





COLORED BODY PORCELAIN TILE - Rectified Monocaliber

RECOMMENDED USE

Infinity is recommended for indoor floors, walls, countertops, and outdoor walls in commercial and residential application. The use of Infinity is not recommended for outdoor application or horizontal exterior surfaces. Landmark recommends an offset no greater than 30%, If a staggered pattern is required for tiles of 20" inches or longer.

CARE AND MAINTENANCE

Do not apply any wax or sealer to the product after installation. Regular cleaning is the best way to keep Infinity tiles looking good. Use clean, hot water (add household cleaner for more aggressive cleaning). Rinse thoroughly and dry with a soft cloth to prevent water spots. Please visit **lcusa.com**. For further information regarding the care and maintenance of Landmark products.

WARRANTY

Landmark guarantees that its products will meet or exceed the performance specifications set out in ANSI A137.1- 2012 and in the performance specifications section of the Landmark general catalog. For more information, please visit our website at **Icusa.com**.



PHYSICAL PROPERTIES	TEST ASTM	NORTH AMERICAN STANDARD A137.1*	RESULTS
Water absorption *	C373	≤ 0.5%	COMPLY WITH ANSI A137.1
DCOF Average dynamic coefficient of friction **	BOT 3000 test	≥ 0.42	≥ 0.42
Resistance to freeze/thaw cycling *	C1026	As reported	RESISTANT
Warpage (edge)	C485	Warpage ± 0.4% or ± 0.05 in	COMPLY WITH ANSI A137.1
Warpage (diagonal)	C485	Warpage ± 0.4% or ± 0.07 in	COMPLY WITH ANSI A137.1
Wedging	C502	± 0.25% or ± 0.03 in	COMPLY WITH ANSI A137.1
Chemical resistance	C650	As reported	UNAFFECTED
Breaking strength	C648	250 lbf or greater	COMPLY WITH ANSI A137.1
Thickness	C499	Range: 0.04 in	COMPLY WITH ANSI A137.1

- * Average values referred to our production and related to the matt finish of the product.
- ** As far as values relating to the matt finish of the product and to tests carried out by certified external laboratories whose results are avaible upon request at Headoffice, we are willing to check the lot you are interested in purchasing.
- Be sure to use tiles belonging to the same caliber.
- Test results are available on request.
- Landmark tiles can be slippery when wet. We recommend to make sure that the surface is always dry.
- The information provided can be subject to change. Please refer to **lcusa.com** for the latest, most accurate and up-to-date information.



















Landmark Ceramics - UST, Inc. 1427 N. Main Street Mount Pleasant, TN 38474

Tel. 931.325.5700

LEARN MORE ABOUT